#### **ANTHONY ANTONICELLO**

# How To Double Your Conversions with Retargeting Paid Social Ads





### WHAT IS RETARGETING?



# HOW RETARGETING CAMPAIGNS WORK

#### TWO TYPES:

## Pixel-based retargeting

is a way to re-display your material to any anonymous site visitor.

#### List-based retargeting

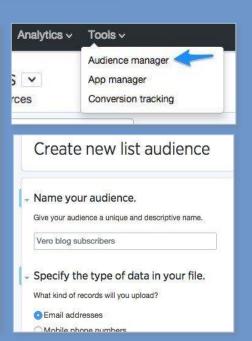
after you already have someone's contact information in your database.



## Upload your subscriber list to social networks.

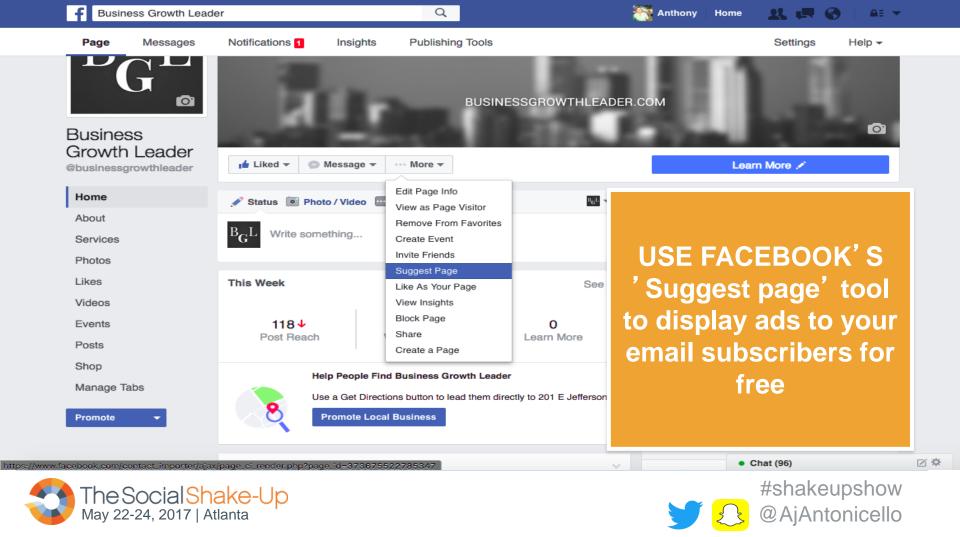


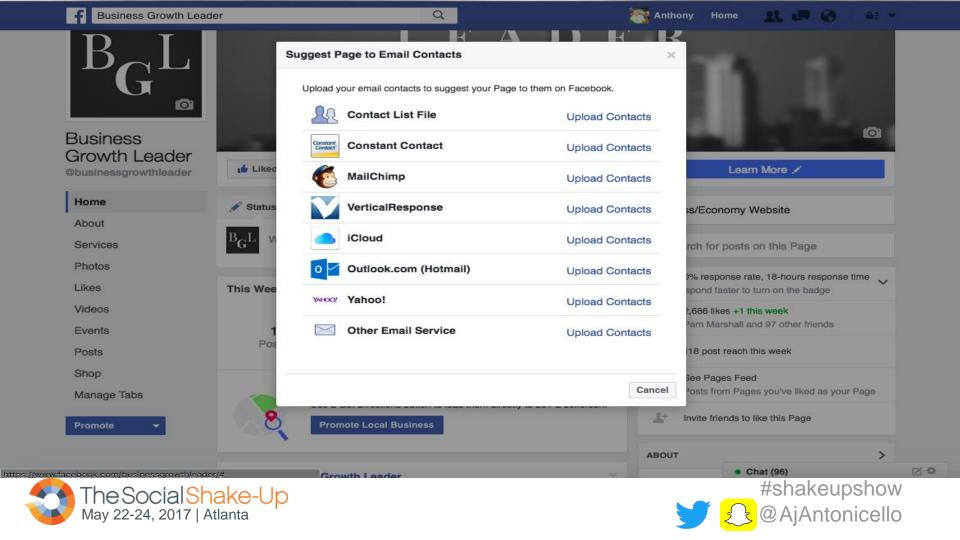






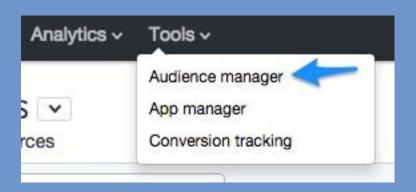






# UPLOAD YOUR EMAIL CONTACTS TO TWITTER

Go to ads.twitter.com >> Tools >> Audience manager.



Create new campaign.





## UPLOAD YOUR EMAIL CONTACTS TO TWITTER

Scroll down to "Add tailored audiences" and upload your email list.

Add tailored audiences Remove tailored audiences

With tailored audiences, you can specifically target people that are important to your campaign using your own data.




#### Lists

Upload your own list of emails, Twitter IDs, or mobile advertising IDs.

It takes about 3 hours to process a list.





Put a code snippet on your website or in a tag manager to collect visitors, purchasers, or downloaders.

It can take hours to days depending on how you implement marketing tags on your site, and time to collect visitors.

Collect website visitors

#### Upload your CSV file

 Upload your data file. Supported file formats are .csv and .txt. The maximum file size is 5 GB. Your list can be separated by new lines or commas. vero blog subscribers.csv Change file The records in this data file are already normalized and hashed using SHA256. Agree to the terms of use. I have read and I agree to the tailored audiences terms of use. **Create list audience** Cancel





### **Anthony Antonicello**

Email me at
<a href="mailto:aantonicello@delivra.com">aantonicello@delivra.com</a>
for a free eBook of today's
<a href="mailto:presentation">presentation</a>









